

Wallbridge In-Fill Sampling Program Successfully Adds New Gold Mineralization Within Fenelon Mineral Resource Footprint

Toronto, Ontario – June 7, 2022 – Wallbridge Mining Company Limited (TSX: WM, OTCQX:WLBMF) ("Wallbridge" or the "Company") today reported positive assay results from its ongoing in-fill sampling program, which aims to analyze previously unsampled intervals of drill core with the objective of adding new gold mineralization within the known footprint of the Fenelon Gold project ("Fenelon").

"In addition to our ongoing resource drilling campaign aimed at expanding mineral resources at Fenelon, we are also executing a systematic program to sample core sections from previously drilled holes that had not been sampled and assayed in order to identify additional gold mineralization within the existing resource footprint as outlined in the 2021 mineral resource estimate ("MRE")," said Attila Péntek, Wallbridge's Vice President, Exploration. "In the past, we focused our core sampling on visibly mineralized zones. Subsequent work has increased our confidence in the potential for bulk mining at Fenelon and, as a result we have revisited these previously unsampled intervals and identified a series of strong intersections adjacent to or within areas of the MRE block model that were previously considered to be waste in the MRE."

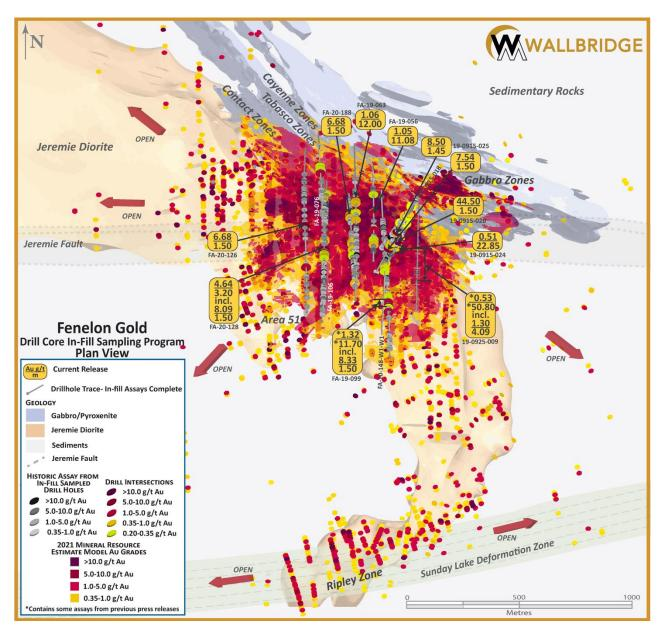
The Company has identified more than 50,000 metres of previously unsampled drill core and has prioritized approximately 30,000 metres for sampling by the third quarter of 2022, focusing on intervals that occur within or adjacent to known mineralized zones. To date, approximately 11,245 samples (representing approximately 14,880 metres) of previously unsampled drill core have been submitted for analysis as part of the 2022 in-fill program, of which results for 7,923 samples have been received.

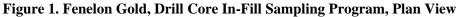
Highlights from the in-fill sampling program of previously unsampled drill core intervals released today include the following:

19-0915-020	44.50 g/t Au over 1.50 metres within the Andromeda 04 zone of Area 51, outside the 2021 MRE block model.
19-0915-024	0.51 g/t Au over 22.85 metres within the Andromeda 05 zone of Area 51, adjacent to and within the 2021 MRE block model.
19-0915-025	8.50 g/t Au over 1.45 metres within the Contact Zone, adjacent to the 2021 MRE block model.
19-0915-025	7.54 g/t Au over 1.50 metres within Area 51, outside the 2021 MRE block model.
19-0925-009	 0.53 g/t Au over 50.80 metres (includes previously released assays from Nov. 14, 2019), including 1.30 g/t Au over 4.09 metres within the Contact Zone, within the 2021 MRE block model.

FA-19-056	1.05 g/t Au over 11.08 metres, including3.62 g/t Au over 2.00 metres within the Tabasco Zone, adjacent to and within the 2021 MRE block model.
FA-19-063	 1.06 g/t Au over 12.00 metres (includes previously released assays from July 9, 2019), including 4.18 g/t Au over 1.50 metres within the Tabasco Zone, adjacent to and within the 2021 MRE block model.
FA-19-099	 1.32 g/t Au over 11.70 metres (includes previously released assays from Jan. 20, 2020), including 8.33 g/t Au over 1.50 metres within Area 51, adjacent to the 2021 MRE block model.
FA-20-126	6.68 g/t Au over 1.50 metres within Area 51, outside the 2021 MRE block model.
FA-20-128	4.64 g/t Au over 3.20 metres, including8.09 g/t Au over 1.50 metres within Area 51, outside the 2021 MRE block model.
FA-20-188	6.68 g/t Au over 1.50 metres within the Contact Zone, adjacent to the 2021 MRE block model.

The 2022 in-fill assay results from 18 drill holes are reported in the table and figures below. All figures and the table with drill hole information of recently completed holes are posted on the Company's website under "Current Program" at https://www.wallbridgemining.com/s/fenelon.asp.





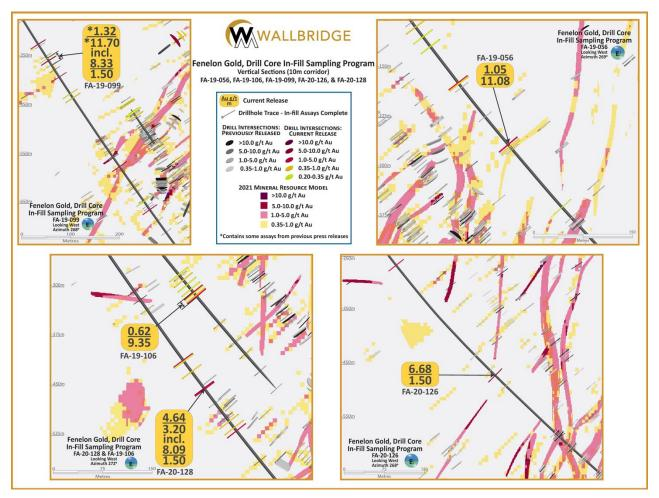


Figure 2. Fenelon Gold, Drill Core In-Fill Sampling Program, Vertical Sections

Table 1. Wallbridge Fenelon Gold Property, 2022 In-fill Assay Highlights ⁽¹⁾							
Drill Hole	From	То	Length	Au	Au Cut ⁽²⁾	VG ⁽³⁾	Zone/Corridor
	(m)	(m)	(m)	(g/t)	(g/t)		
19-0915-018	347.44	365.90	18.46	0.36	0.36		Contact Zone
19-0915-019	162.55	169.50	6.95	0.90	0.90		Tabasco
19-0915-020	323.50	325.00	1.50	44.50	44.50		Area 51
19-0915-024	350.50	353.00	2.50	2.98	2.98		Area 51
19-0915-024	424.15	447.00	22.85	0.51	0.51		Area 51
19-0915-025	229.85	231.30	1.45	8.50	8.50		Contact Zone
19-0915-025	331.50	333.00	1.50	7.54	7.54		Area 51
19-0925-009*	317.20	368.00	50.80	0.53	0.53		Contact Zone
Including PR'ed Nov. 14, 2019	319.43	328.76	9.33	1.13	1.13		Contact Zone
Which IncludesPR'ed Nov. 14, 2019	319.43	322.17	2.74	1.59	1.59		Contact Zone
Which IncludesPR'ed Nov. 14, 2019	327.00	328.76	1.76	3.29	3.29		Contact Zone
IncludingPR'ed Nov. 14, 2019	332.55	333.00	0.45	1.34	1.34		Contact Zone
AndPR'ed Nov. 14, 2019	334.06	334.57	0.51	1.06	1.06		Contact Zone
IncludingPR'ed Nov. 14, 2019	336.00	337.36	1.36	1.43	1.43		Contact Zone
AndPR'ed Nov. 14, 2019	351.43	352.33	0.90	1.08	1.08		Contact Zone
Including	354.91	359.00	4.09	1.30	1.30		Contact Zone
AndPR'ed Nov. 14, 2019	367.58	368.00	0.42	4.04	4.04		Contact Zone
FA-19-056	344.00	355.08	11.08	1.05	1.05		Tabasco
Including	344.00	346.00	2.00	3.62	3.62		Tabasco
FA-19-063*	567.00	579.00	12.00	1.06	1.06		Tabasco
IncludingPR'ed July 09, 2019	567.00	568.12	1.12	1.00	1.00		Tabasco
Including	574.50	576.00	1.50	4.18	4.18		Tabasco
FA-19-076	390.50	398.50	8.00	0.64	0.64		Tabasco
FA-19-099*	384.64	390.00	5.36	1.31	1.31		Area 51
Including	384.64	386.00	1.36	3.92	3.92		Area 51
AndPR'ed Jan. 20, 2020	389.49	390.00	0.51	1.54	1.54		Area 51
FA-19-099*	424.08	435.78	11.70	1.32	1.32		Area 51

Table 1. Wallbridge Fenelon Gold Property, 2022 In-fill Assay Highlights ⁽¹⁾							
Drill Hole	From	То	Length	Au	Au Cut ⁽²⁾	VG ⁽³⁾	Zone/Corridor
	(m)	(m)	(m)	(g/t)	(g/t)		
Including	424.08	425.58	1.50	8.33	8.33		Area 51
AndPR'ed Jan. 20, 2020	435.00	435.78	0.78	2.91	2.91		Area 51
FA-19-106	394.50	403.85	9.35	0.62	0.62		Area 51
FA-20-107	703.00	704.50	1.50	3.54	3.54		Tabasco
FA-20-126	610.00	611.50	1.50	6.68	6.68		Area 51
FA-20-128	505.00	506.35	1.35	3.69	3.69		Area 51
FA-20-128	558.00	561.20	3.20	4.64	4.64		Area 51
Including	558.00	559.50	1.50	8.09	8.09		Area 51
FA-20-148-W1- W1	553.00	562.00	9.00	0.85	0.85		Area 51
FA-20-188	516.10	526.40	10.30	0.53	0.53	VG	Area 51
FA-20-188	752.50	754.00	1.50	6.68	6.68		Contact Zone
FA-20-207	156.00	175.95	19.95	0.38	0.38		Area 51
FA-21-230	385.00	388.00	3.00	2.63	2.63		Area 51

⁽¹⁾ Table includes only assay results received since the latest press release dated May 30th, 2022.

⁽²⁾ Au cut at: 110 g/t Au for the Tabasco/Contact /Cayenne zones; 75 g/t Au for the Area 51 zones.

⁽³⁾ Intervals containing visible gold ("VG").

⁽⁴⁾ Metal factor of at least 5 g/t*m and minimum weighted average composite grade of 0.35 g/t Au within the open pit model and 1.5 g/t Au for below open pit model.

* Results reported here contain previously announced intervals that were extended with new assay results.

Note: True widths are estimated to be 50–80% of the reported core length intervals.

Assay QA/QC and Qualified Persons

Drill core samples from the ongoing drill program at Fenelon are cut and bagged either on-site or by contractors and transported to SGS Canada Inc. or Bureau Veritas Commodities Canada Ltd. for analysis. Samples, along with standards and blanks that are included for quality assurance and quality control, were prepared and analyzed at the laboratories. Samples are crushed to 90% less than 2mm. A 1kg riffle split is pulverized to 85% passing 75 microns. 50g samples are analyzed by fire assay and AAS or ICP. At SGS and Bureau Veritas samples >10g/t Au are automatically analyzed by fire assay with gravimetric finish or screen metallic analysis. To test for coarse free gold and additional quality assurance and quality control, Wallbridge requests screen metallic analysis for samples containing visible gold. These and future assay results may vary from time to time due to re–analysis for quality assurance and quality control.

The Qualified Person responsible for the technical content of this press release is Christopher Kelly, MSc, Senior Geologist of Wallbridge.

About Wallbridge Mining

Wallbridge is focused on creating value through the discovery, acquisition, development, and production of gold from a portfolio of advanced exploration stage assets located in established mining jurisdictions within Canada. Wallbridge's flagship project, Fenelon, is located on the highly prospective Detour-Fenelon Gold Trend in Northern Abitibi, Quebec. A mineral resource estimate completed in 2021 validated the multi-million-ounce gold potential of Fenelon as well as Wallbridge's nearby Martiniere Property, incorporating a combined 2.67 million ounces of indicated resources and 1.72 million ounces of inferred resources. Fenelon and Martiniere, located within a 910-square-kilometre exploration land package controlled by Wallbridge, have the potential to be developed into mines, and are close to existing power and transportation infrastructure. Wallbridge also has interests in several copper, nickel and platinum group metal properties, including a 17.8% interest in Lonmin Canada Inc.

Further information about Wallbridge can be found in the Company's regulatory filings available on SEDAR at www.sedar.com and on the Company's website at <u>www.wallbridgemining.com</u>.

This news release has been authorized by the undersigned on behalf of Wallbridge Mining Company Limited.

Wallbridge Mining Company Limited

Marz Kord, P. Eng., M. Sc., MBA President & CEO Tel: (705) 682–9297 ext. 251 Email: <u>mkord@wallbridgemining.com</u>

Victoria Vargas, B.Sc. (Hon.) Economics, MBA Investor Relations Advisor Email: <u>vvargas@wallbridgemining.com</u>

Cautionary Note Regarding Forward-Looking Information

This press release of Wallbridge Mining Company Limited ("**Wallbridge**" or the "**Company**") contains forward-looking statements or information (collectively, "FLI") within the meaning of applicable Canadian securities legislation. FLI is based on expectations, estimates, projections and interpretations as at the date of this press release.

All statements, other than statements of historical fact, included herein are FLI that involve various risks, assumptions, estimates and uncertainties. Generally, FLI can be identified by the use of statements that include words such as "seeks", "believes", "anticipates", "plans", "continues", "budget", "scheduled", "estimates", "expects", "forecasts", "intends", "projects", "predicts", "proposes", "potential", "targets" and variations of such words and phrases, or by statements that certain actions, events or results "may", "will", "could", "would", "should" or "might", "be taken", "occur" or "be achieved."

FLI herein includes, but is not limited to: future drill results; the Company's ability to convert inferred resources into measured and indicated resources; environmental matters; stakeholder engagement and relationships; parameters and methods used to estimate the mineral resource estimates (each an "MRE") at the Fenelon and Martiniere properties (collectively the "**Deposits**"); the prospects, if any, of the Deposits; future drilling at the Deposits; and the significance of historic exploration activities and results.

FLI is designed to help you understand management's current views of its near- and longer-term prospects, and it may not be appropriate for other purposes. FLI by their nature are based on assumptions and involve known and unknown

risks, uncertainties and other factors which may cause the actual results, performance or achievements of the Company to be materially different from any future results, performance or achievements expressed or implied by such FLI. Although the FLI contained in this press release is based upon what management believes, or believed at the time, to be reasonable assumptions, the Company cannot assure shareholders and prospective purchasers of securities of the Company that actual results will be consistent with such FLI, as there may be other factors that cause results not to be as anticipated, estimated or intended, and neither the Company nor any other person assumes responsibility for the accuracy and completeness of any such FLI. Except as required by law, the Company does not undertake, and assumes no obligation, to update or revise any such FLI contained herein to reflect new events or circumstances, except as may be required by law. Unless otherwise noted, this press release has been prepared based on information available as of the date of this press release. Accordingly, you should not place undue reliance on the FLI or information contained herein.

Furthermore, should one or more of the risks, uncertainties or other factors materialize, or should underlying assumptions prove incorrect, actual results may vary materially from those described in FLI.

Assumptions upon which FLI is based, without limitation, include: the ability of exploration activities to accurately predict mineralization; the accuracy of geological modelling; the ability of the Company to complete further exploration activities; the legitimacy of title and property interests in the Deposits; the accuracy of key assumptions, parameters or methods used to estimate the MREs; the ability of the Company to obtain required approvals; the results of exploration activities; the evolution of the global economic climate; metal prices; environmental expectations; community and non-governmental actions; and any impacts of COVID-19 on the Deposits, the Company's financial position, the Company's ability to secure required funding, or operations. Risks and uncertainties about Wallbridge's business are more fully discussed in the disclosure materials filed with the securities regulatory authorities in Canada, which are available at <u>www.sedar.com</u>.

Covid–19 – Given the rapidly evolving nature of the Coronavirus (COVID–19) pandemic, Wallbridge is actively monitoring the situation in order to continue to maintain as best as possible the activities while striving to protect the health of its personnel. Wallbridge's activities will continue to align with the guidance provided by local, provincial and federal authorities in Canada. The Company has established measures to continue normal activities while protecting the health of its employees and stakeholders. Depending on the evolution of the virus, measures may affect the regular operations of Wallbridge and the participation of staff members in events inside or outside Canada.

Information Concerning Estimates of Mineral Resources

The disclosure in this press release and referred to herein was prepared in accordance with NI 43-101 which differs significantly from the requirements of the U.S. Securities and Exchange Commission (the "SEC"). The terms "measured mineral resource", "indicated mineral resource" and "inferred mineral resource" used in this press release are in reference to the mining terms defined in the Canadian Institute of Mining, Metallurgy and Petroleum Standards (the "CIM Definition Standards"), which definitions have been adopted by NI 43-101. Accordingly, information contained in this press release providing descriptions of our mineral deposits in accordance with NI 43-101 may not be comparable to similar information made public by other U.S. companies subject to the United States federal securities laws and the rules and regulations thereunder.

Investors are cautioned not to assume that any part or all of mineral resources will ever be converted into reserves. Pursuant to CIM Definition Standards, "inferred mineral resources" are that part of a mineral resource for which quantity and grade or quality are estimated on the basis of limited geological evidence and sampling. Such geological evidence is sufficient to imply but not verify geological and grade or quality continuity. An inferred mineral resource has a lower level of confidence than that applying to an indicated mineral resource and must not be converted to a mineral reserve. However, it is reasonably expected that the majority of inferred mineral resources could be upgraded to indicated mineral resources with continued exploration. Under Canadian rules, estimates of inferred mineral resources may not form the basis of feasibility or pre-feasibility studies, except in rare cases. Investors are cautioned not to assume that all or any part of an inferred mineral resource is economically or legally mineable. Disclosure of "contained ounces" in a resource is permitted disclosure under Canadian regulations; however, the SEC normally only permits issuers to report mineralization that does not constitute "reserves" by SEC standards as in place tonnage and grade without reference to unit measures.

Canadian standards, including the CIM Definition Standards and NI 43-101, differ significantly from standards in the SEC Industry Guide 7. Effective February 25, 2019, the SEC adopted new mining disclosure rules under subpart 1300 of Regulation S-K of the United States Securities Act of 1933, as amended (the "SEC Modernization Rules"), with compliance required for the first fiscal year beginning on or after January 1, 2021. The SEC Modernization Rules replace the historical property disclosure requirements included in SEC Industry Guide 7. As a result of the adoption of the SEC Modernization Rules, the SEC now recognizes estimates of "measured mineral resources", "indicated mineral resources" and "inferred mineral resources". Information regarding mineral resources contained or referenced in this press release may not be comparable to similar information made public by companies that report according to U.S. standards, readers are cautioned that there are differences between the SEC Modernization Rules and the CIM Definitions Standards. Accordingly, there is no assurance any mineral resources that the Company may report as "measured mineral resources", "indicated mineral resources" and "inferred mineral resources" and "inferred mineral the sec Modernization Rules are purported to be "substantially similar" to the CIM Definition Standards, readers are cautioned that there are differences between the SEC Modernization Rules and the CIM Definitions Standards. Accordingly, there is no assurance any mineral resources "under NI 43-101 would be the same had the Company prepared the resource estimates under the standards adopted under the SEC Modernization Rules.